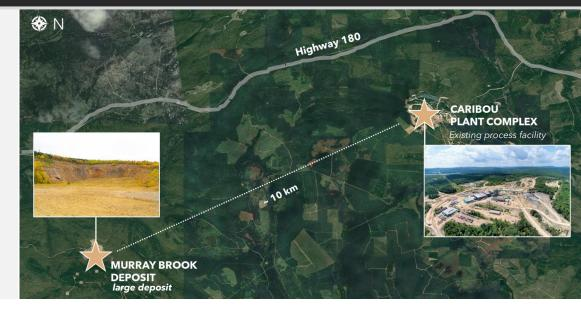


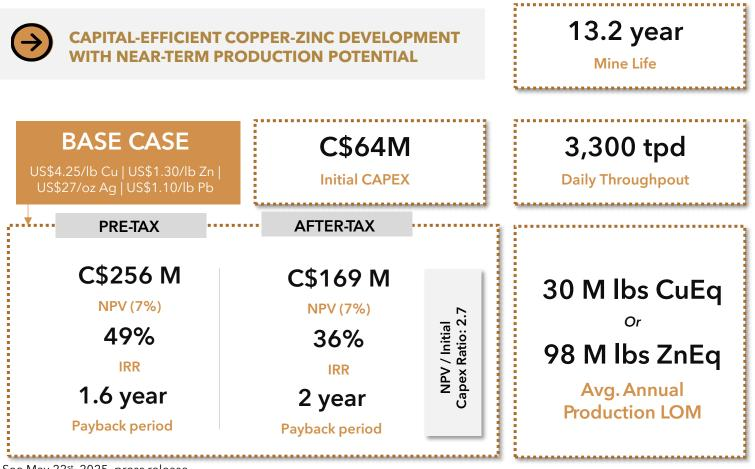
CSE: CCI

FACT SHEET | Q3 2025

COMBINED ASSET STRATEGY FOR COPPER & ZINC PRODUCTION IN NEW BRUNSWICK, CANADA



2025 COMBINED STRATEGY PEA HIGHLIGHTS¹



¹ See May 22st, 2025, press release.

www.canadiancopper.com

CANADIAN COPPER (CSE: CCI)

PEA PRODUCTION METRICS

PRODUCTION

Mine Life	13.2 years
Average Annual Production	30 M lbs CuEq 98 M lbs ZnEq
Avg. Annual Copper Production	8 M lbs Cu
Avg. Annual Zinc Production	48 M lbs Zn
Avg. Annual Silver Production	739 K oz Ag
Avg. Annual Lead Production	10 M lbs Pb
CuEq Process Avg. Process Feed Grade	1.89 %
ZnEq Process Avg. Process Feed Grade	6.16 %
Strip Ratio	5.0:1



AN IMPROVED RISK PROFILE FOR PROJECT DEVELOPMENT



CAPITAL COST TO MARKET CAP RATIO

<5X - Capital efficient development



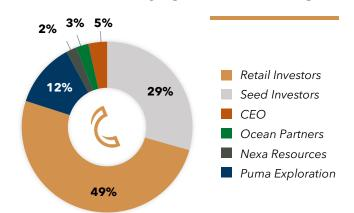
NEW BRUNSWICK PERMITTING ADVANTAGE

Accelerated provincial approvals vs. federal permitting bottlenecks



REDUCED SCOPE OF CONSTRUCTION

Existing infrastructure; Permitted 3,000 tpd Caribou Complex with grid power, tailings, and road already in place.



102M
21.1M
4.0M
104M

MARKET CAP.	~C\$18M
CASH	\$1.4M
SHARE PRICE	\$0.18



SCAN TO

WEBSITE

VISIT OUR

MANAGEMENT & BOARD OF DIRECTORS

Simon Quick, **CEO & Director** Jing Ping, **CFO** Brent Omland GeoMinex, **Exploration** Andrew Elinesky, **Director** Marcel Robillard, **Director** Andre Tessier, **Director**

CONTACT US

THE CANADIAN VENTURE BUILDING 82 RICHMOND STREET EAST TORONTO, ON M5C 1P1

OWNERSHIP

& CAPITALIZATION